DISCLAIMER

OPT7 Lighting is not liable for damages or personal injuries while installing this product. The Installation Guide is intended as assistance to reduce set up time. OPT7 Lighting assumes no responsibility for improper installation.

If you are unfamiliar with your vehicle or inexperienced with aftermarket upgrades, please seek professional assistance.





Access our Knowledge Base by scanning the **QR code**, or visit **www.opt-7.com/support**



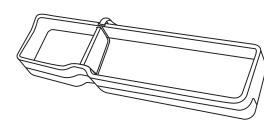
Follow us on Instagram @opt7lighting





INSTALLATION MANUAL





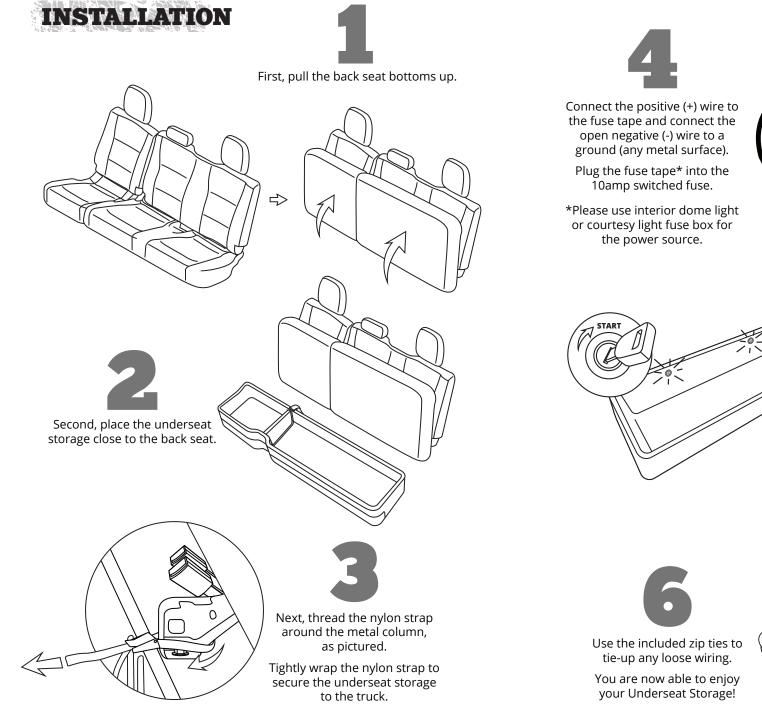


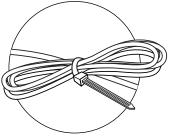
ADAPTER SET



LED UNDERSEAT STORAGE







After checking all the connects are plugged, start the vehicle to test the lights are ON

If the lights do not turn on, please check if the fuse tap wire is connected correctly and securely.

HARDWIRE HARNESS

FUSE TAP

 \Rightarrow

POWER SOURCE

FUSE BOX